	H	ILLV	IEW S	ENIC	OR MEN'S	GC	DLF	LEA	GUI	E				
	N	IEXT I	LUNCHE		IEXT YEAR			37th	SEAS	ON				
			ROUN	<mark>d 20 F</mark>	RESULTS			HISTO	ORY					
				Points				Won		Last 3				
				over	••)	Poi	ints	in		Minimum	Average	Sc	ores	
		New	Assigned	Old		Sco	ored	2023	Old	Point	Point	Adjs	td Pts	
MEMBERS	S	Quota*	Flight	Quota	WINNERS	Front	Back	**	Quota	Score***	Score****	Rec	ent->	
ADEY	DAVE	4	С	-2			2	\$30	4	3	3.1	3	5 3	
ANGELO	JOHN	6	Α	-3		4		\$80	7	6	4.9	8	6 6	
ANNAIAN	ROBERT	1	С	EVEN	C Front \$10	1		\$70	1	0	1.5	1	1 1	
ASSINI	RON	6	С	-5			1	\$30	6	5	4.3	8	5 5	
BAJDEK	JOE	5	С					\$20	5	4	3.6	6	4 4	
BARBOSA	RICHARD	3	D					\$40	3	2	2.1	2	2 3	
BARLETTA	JOE	5	С					\$140	5	4	2.9	4	2 7	
BASTIANI	TONY	4	В	-2			2	\$40	4	3	4.2		4 3	
BATTLES	RICHARD	7	В	-2		5		\$60	7	6	5.4		8 6	
BEAUPRE	RONALD	7	С					\$40	7	6	4.4		10 10	
BEIGHLEY	JAMES	3	С	-3		1		\$40	4	3	3.3		3 3	
BENTLEY	ROBERT	10	Α	EVEN	A Back \$10		10	\$60	10	9	9.2	11	11 10	
BERRY	BILL	3	С	-2		2		\$80	4	3	2.9		3 3	
BERTETTI	DAVE	3	D					\$10	3	2	1.6	1	5 2	
BESSONE	CARLO	6	В	-1			6	\$90	7	6	5.7	7	6 6	
BONGIOVANNI	ANTHONY	2	D					\$10	2	1	1.1	1	1 2	
BOTELHO	ARTHUR	4	В	+1		4		\$0	3	2	3.1		3 4	
BOYCE	вов	6	В	+1			7	\$20	6	5	5.3		7 7	
BROWN	LARRY	4	С	-3			1	\$50	4	3	3.6	-	3 3	
BROWN	RICHARD	5	С	-1		4		\$40	5	4	4.5		5 4	
BUCKLEY	JIM	4	С	-1			3	\$60	4	3	3.4		4 3	
BURDITT	BILL	3	D					\$50	3	2	1.7	1	4 2	
BURKE	ED	9	Α	-4			5	\$60	9	8	8.4	9	10 8	
BURKE	HANK	12	Α	-3			9	\$60	12	11	8.6		11 11	
BURKE	JOE	4	D	EVEN	D Back \$20		4	\$90	4	3	2.8	-	6 4	
CALVERT	IAN	9	В	EVEN		9		\$100	9	8	8.8		99	
CANNON	JERRY	6	C	-6		0		\$80	6	5	3.0		8 5	
CARDOZA	PAT	3	С	-2			1	\$30	3	2	2.3		4 2	
CARUCCI	CHARLES	3	С					\$10	3	2	3.2		2 3	
CARVER	HAROLD L	1	D					\$20	1	0	0.4		1 1	
CATANZANO	PAUL	6	Α	-1			6	\$40	7	6	6.9	_	6 6	
CAVALLARO	SEB	5	D	-4		1		\$80	5	4	3.3		4 4	
CIACCIA	том	6	Α	+2		7		\$100	5	4	5.0	-	5 7	
CICCARIELLO	JOSEPH	4	С					\$0	4	3	3.1		3 3	
CIULLA	GUS	5	В	-4			1	\$100	5	4	3.5	-	6 4	
COCCHIARO	TONY	5	В					\$50	5	4	4.3	-	6 6	
COLEMAN	FRANCIS	5	В	EVEN		5		\$30	5	4	4.9		5 5	
CONSTANTINE	PETER	3	D					\$80	3	2	2.2		3 2	
CORNACCHIO	ANTHONY	5	В					\$20	5	4	4.2		5 4	
COSTELLO	PETER	9	A				_	\$110	9	8	8.4		10 10	
CRANNEL	JON	7	A	EVEN	A Back \$10		7	\$30	7	6	6.8		6 7	
CREIGHTON	вов	11	A	-2			9	\$50	11	10	9.1		12 10	
CRISPO	JAMES	3	C	-3			1	\$90	4	3	3.5		3 3	
CUOZZO	вов	5	С					\$50	5	4	4.2		5 5	
CURRAN	DAVE	1	D	-1		1		\$30	2	1	1.7	-	1 1	
D'ENTREMONT	ROGER	4	С	-4			1	\$50	5	4	3.3	-	4 4	
DALEY	ROBERT	1	D	-1		0		\$50	1	0	0.6	0	1 0	

	<u>H</u>	ILLV	IEW S	ENIC	OR ME	N'S	GC	LF	LEA	GUE	<b>_</b>			
	N	ΙΕΧΤ Ι	LUNCHE		IEXT YE	37th	SEAS	ON						
			ROUN	D 20 F	RESULT	HISTORY								
			Room		20	Won		Last 3						
				Points over	••		Poi	nts	in		Minimum	Average		ores
		New	Assigned	Old		2	Sco		2023	Old	Point	Point		td Pts
MEMBER		Quota*	-	Quota	WINNE	DC		Front Back			Score***	Score****	-	ent->
		_	Flight	Quota	VVIINING	<u>-R9</u>	Front	Баск	**	Quota				
DASCOLI	ERNIE	12	Α			• • •			\$40	12	11	10.1	13	
DEHART	DON	6	В	+3	B Back	<b>\$10</b>		8	\$80	5	4	4.6		5 8
DEMAGGIO	DENNIS	8	В	+1			9		\$80	8	7	7.1		79
DEMAGGIO	KEN	7	Α						\$20	7	6	6.6		7 7
DEMERS	GLENN	4	D	-4			1		\$80	5	4	2.9		4 4
DENARO	PAUL	2	D	EVEN	D Back	\$20		3	\$90	3	2	1.6		2 3
DEVOE	ARMAND	5	D						\$60	5	4	3.0		7 4
DILIEGRO	том	4	В	-2				2	\$80	4	3	3.4		4 3
DINSMORE	FRANK	14	Α	+1			15		\$60	14	13	12.6		13 15
DOHERTY	TED	5	С						\$0	5	4	3.4	7	4 4
DORSEY	PAUL	6	В	EVEN			6		\$70	6	5	4.7	5	7 6
DUSSAULT	RICHARD	3	D						\$70	3	2	1.7	4	2 2
ELIAS	вов	9	Α						\$40	9	8	7.7	8	8 11
EMDE	ROBERT	0	D						\$0	0	0	0.0	0	0 0
ЕММА	SAL	2	D						\$70	2	1	1.5	1	1 2
EVANS	вов	6	С						\$60	6	5	4.8	7	6 5
FAY	STEVE	3	D				DQ4		\$40	3	2	2.3		4 3
FERRARO	FRANK	8	A				DQT		\$90	8	7	7.9		8 7
FILOSI	JOHN	12	A	-6				6	\$60	12	11	9.8		14 11
FISHER		8	B	+2			-	9	\$80	7	6	6.8		79
	WAYNE	7	B					5	\$30	9	8	6.0		8 8
FITZGERALD FITZGERALD	DAVE	2	D	-4 -2				5 1	\$60	3	2	1.5		2 2
	RAY		C		C Enant	¢40		1	\$110	8	7	5.3		7 8
FLYNN	JIM	8		EVEN	C Front	<mark>\$10</mark>	8	•	\$30	° 1	0		-	-
FRANZOSA	DOM	1	D	-1				0	<u> </u>		-	0.3		0 0
FRANZOSA	PAT	5	С	-2				3	\$100	5	4	3.4	-	4 4
FULLERTON	PAUL	9	Α	+1			10		\$0	9	8	8.9		9 10
GILARDI	LOU	6	Α	+1	A Back	\$40		7	\$70	6	5	5.9		7 7
GIRARD	BUD	10	Α	-3				7	\$0	10	9	8.5		12 9
GRANEY	JOHN	4	D						\$80	4	3	2.4		3 3
GRANNAN	BILL	7	Α	-1			7		\$10	8	7	6.8		77
GRENIER	BILL	4	Α						\$10	4	3	3.8	-	5 4
GUNDRUM	ED	4	В	-2				2	\$10	4	3	4.3	3	4 3
HAGER	GARY	2	D	-2			0		\$20	2	1	1.3		2 1
HAHN	TERRY	5	С	+2	C Front	\$40	6		\$120	4	3	3.8	4	4 6
HARVEY	DON	7	В	EVEN				8	\$40	8	7	6.6	7	78
HENDERSON	RON	5	В	-3				3	\$50	6	5	4.7	5	5 5
HERB	BARRY	9	Α	-2				7	\$100	9	8	7.4	11	8 8
HILL	тім	3	D						\$0	3	2	2.0	2	3 2
HOBBY	HARRIE	5	В	-4			2		\$30	6	5	5.6	5	5 5
HOOD	СНЕТ	1	D	-1				0	\$10	1	0	0.9	1	0 0
HUNT	DAVID	6	В						\$30	6	5	5.2	5	5 7
HURTON	BRIAN	10	A	-2			8		\$100	10	9	8.6	_	9 9
JESSER	RICHARD	7	B	-					\$70	7	6	5.6		6 7
JEZOWSKI	JIM	4	C	-2			2		\$10	4	3	3.3		3 3
JOSEPHSON	BILL	5	C	EVEN	C Back	\$10	-	5	\$50	5	4	4.3		5 5
KAES		э 8	A	+1	U Dack	φīυ	9	5	\$100	8	7	6.9		7 9
KLOCKOW		2	D	+1	D Front	\$40	9 2		\$50	1	0	1.0		1 2
	DENNIS				D FION	<b>φ40</b>	2	7	\$60	8	7	6.9		10 7
KWIATKOWSKI	CHESTER A	8	Α	-1				7	φου	0	I	0.9	1	IU /

#### League Website: www.hillviewseniorgolf.com

	H	ILLV	IEW S	ENIC	<u>DR ME</u>	N'S	GC	DLF	LEA	GUE	E					
		IEXT I	LUNCHE		IEXT YE	AR			37th	SEAS	ON	******				
			ROUN	<mark>d 20 F</mark>	RESULTS	<b>;</b>	9/27/	23			HISTO	ORY				
				Points				Won		1	La			3		
				over		)	Poi	ints	in		Minimum	Average	So	ore	s	
	-	New	Assigned	Old			Sco	ored	2023	Old	Point	Point	Adjs			
MEMBER	S	Quota* Flight		Quota	WINNE	RS	Front	Front Back		Quota	Score***	Score****	Rec		_	
LAMONTAGNE	HENRY	9	Α						\$60	9	8	8.0	9	9	9	
LANKOWSKI	JAN	3	D	-1				2	\$80	3	2	1.9	3	4	2	
	PETER	7	В	+1				8	\$10	7	6	6.3	6	7	8	
	GEORGE	12	A				<b>DO</b> 4		\$30 \$50	12 10	11 9	10.3 9.8			11 10	
	MATT	10	A				DQ4		\$50 \$0	6	9 5	9.8 4.3	7	6	8	
	JEFF	6	C	4			2		\$0 \$150	7	6	4.5	6	6	6	
LOCKE LOGSDON	CHARLES	5 3	D D	-4 -3			3 0		\$140	3	2	4.0	2	4	2	
LOGSDON	PHIL	3 4	B				0	0	\$0	4	3	3.8	4	4	2	
MACARTHUR	KEN	4 5	B	-4 -2				5	\$50	7	6	4.6	6	6	6	
MACDONALD	JOHN	11	A	-1				10	\$20	11	10	9.3	9	-	10	
MACDONALD	LEONARD	5	A	-1				4	\$60	5	4	5.1	5	4	4	
MAGUIRE	CHARLES	8	B	-2				6	\$120	8	7	6.0	6	9	7	
MARCHESE	JAMES	1	D	_				Ű	\$10	1	0	0.9	1	1	2	
MARRIER	PAUL	10	A						\$0	10	9	10.2	10	10	10	
MAZUR	DAVE	2	D	EVEN	D Back	\$20		2	\$50	2	1	1.1	1	1	2	
MCCORMICK	JOHN	6	В	-2			5		\$20	7	6	6.1	6	6	6	
MCKALLAGAT	SHAWN	6	В	-1			5		\$10	6	5	5.1	7	5	5	
MCLELLEN	ERNIE	3	D						\$30	3	2	3.0	3	3	3	
MERCURI	RAYMOND	5	С	-1				4	\$90	5	4	3.8	7	5	4	
MERKEL	DAVID	8	В	-2			6		\$70	8	7	6.6	8	10	7	
MILOTTE	ROBERT	6	С						<b>\$20</b>	6	5	4.6	7	5	5	
MORAN	JIM	2	D						\$0	2	1	1.8	2	2	1	
MURPHY	JAMES	10	Α	-6				4	\$90	10	9	8.1	11	9	9	
MURPHY	LARRY	8	В						\$20	8	7	6.7	8	10	8	
MURPHY	WILLIAM	2	D						\$0	2	1	1.5	1	1	2	
NESTOR	PETER	6	С						\$60	6	5	4.1	5	5	7	
NICHOLS	KEVIN	10	Α						\$40	10	9	9.8			10	
NICIEWSKY	ROSS	6	В	-1			5		\$60	6	5	5.5	6	7	5	
NOBLE	FRANK	2	D	-1			1		\$60	2	1	1.6	3	1	1	
NORTON	ANDY	4	С	-3			1		\$40 \$50	4	3	3.1	5	3	3	
NYE	RAYMOND	6	B			¢.0.0	40		\$50 \$80	6 7	5	5.0	5 8	5	7 10	
	ROC	8	A	+3	A Front	<b>\$20</b>	10	4	\$80 \$40	6	6 5	6.7 5.6	8 7	6 7	10 5	
O'DONNEL O'KEEFE	PHIL	6 7	C B	-2 -5			2	4	\$40 \$90	7	5	5.0 6.4	7 7	6	5 6	
PAZYRA	RON TOM	2	D B	-5			2		\$30	2	1	0.4 1.5	1	0 1	3	
PAZTRA PENNY	AL	2 5	B	EVEN			5		\$30	5	4	4.2	5	5	5	
PETERS	REGGIE	3	D	-3			0		\$80	3	2	2.5	4	4	2	
PITHIS	STEVEN	7	C	-5					\$80	7	6	5.1	5	8	6	
POORE	LARRY	6	C	-3			5		\$100	8	7	5.8	7	7	7	
POPP	HAROLD	8	B	+3	B Front	\$20	10		\$70	7	6	6.3	6		10	
PORTADA	JOSEPH	5	B	+4	B Back			7	\$60	3	2	2.6	3	2	7	
PORTER	GLENN	6	В	+2			7		\$30	5	4	4.8	4	5	7	
POWERS	JOHN	3	C	_					\$40	3	2	2.5	3	2	4	
QUIMBY	FRANK	7	В	+1			8		\$20	7	6	6.3	7	6	8	
QUINN	PHIL	4	С						\$0	4	3	3.5	4	4	5	
REGO	RICHARD	8	В	-2				6	\$80	8	7	5.5	5	10	7	
RODENHISER	AL	4	С	-1			3		\$20	4	3	3.7	4	5	3	
ROSS	GEORGE	6	Α	-2			5		\$20	7	6	5.5	6	6	6	

					OR ME		GO				—				
	N	IEXT I	LUNCHE		IEXT YE	AR			37th	SEAS	ON				
			ROUN	<mark>d 20 F</mark>	RESULTS	<b>}</b>	9/27/	23			HISTO	RY			
			Points						Won	Last 3					
				over	••		Poi	nts	in		Minimum	Average	So	ores	3
		New	Assigned	Old			Sco	ored	2023	Old	Point	Point	Adj	std F	'ts
MEMBERS	5	Quota*	Flight	Quota	WINNE	RS	Front	Back	**	Quota	Score***	Score****	Rec	ent-	>
SANCHEZ	STEVE	8	A	+3	A Front		10		\$20	7	6	6.7	7	-	10
SAVAGEAU	RONALD	0	D			ΨZU	10		\$0	0	0	0.6	0		0
SEREVITCH	JAMES	7	A	-3				6	\$50	9	8	6.7	8		8
SHAW	JOHN	3	D	-0					\$70	3	2	1.9	1		4
SIMMONS	GARY	5	C	+1	C Back	\$40		6	\$130	5	4	4.5	5		6
SMITH	ED	14	A		U Dack	Ψτυ			\$140	14	13	12.2	12		15
SMITH	PAUL	6	c	-3			3		\$100	6	5	4.4	5		5
SNOW	GEORGE	9	A	-5			5		\$70	9	8	8.4	9	-	8
STACK	GEORGE	5	A						\$20	5	4	4.9	5		5
STRANDBERG		8	A	-2				6	\$20	8	7	7.6	8		7
STRATTON	ROBERT RICHARD	0 6	A	-2				0	\$0	6	5	5.4	6		5
SULLIVAN	BILL	10	A	-1			9		\$80	10	9	8.4	8		9
SULLIVAN		6	B	-1			3	7	\$100	8	7	5.8	7		7
TALBOT		0	D	-1			0	- /	\$30	1	0	0.5	1		0
	WALTER	5		-1			4		\$30	5	4	4.1	6	-	4
	FRANK	<b>5</b> 8	C	-1			4		\$30	9	8	7.9	8		* 8
	JAMES	-	A	-2			/		\$50	2	8	2.6	2		2
	RICHARD	2	C		D. English	<b>*</b> 00	-		\$60	4	3	3.9	4		2
TRICCA	CARL	5	B	+3	B Front	<mark>\$20</mark>	7		\$40	4 5	4				′ 7
	NICK	5 2	С						\$40 \$0	2	4	3.3 1.7	4	-	1
	JAMES	_	D	-				1	\$0 \$110	4	3	3.3	4		3
	GEORGE	4	D	-3				1	\$40	4	3	3.3	4		3 4
WALKER	BILL	4	C				-		\$50	8	7	7.3	3 9		4 7
WALL	FRANK	8	B	-4			4		\$60	8	7	7.3	9	-	′ 7
WALSH	том	8 5	A						\$50	° 5	4	4.9	9 5		4
WARD	CHARLES	-	B						\$10	5 1	4		0		4 1
WEINER	LAWRENCE	1	C						\$10	3	2	0.6 2.4	4	-	1
WHALEN	KEVIN	3	D							-					_
WILDER	MARK	1	D						\$20	1	0	1.0	1		1
WINSLOW	BILL	4	D	-2		<b>6</b> .4 <b>0</b>		2	\$80 \$70	4	3	4.3	4		3
WITT	FRANK	0	D	EVEN	D Front	<mark>\$10</mark>	0		\$70 \$20	0	0	0.6	0	-	0
YANDELL	JAMES	1	D	-1				0	\$30	1	0	0.6	0	1	U
									\$0				$\left  \right $	$\rightarrow$	_
					-				\$0						
		EDULE	NEW ME		20					UCUST	of LAST 3 S				
ROUND 20 PLAYED FRONT NINE	55	88	TOTAL N								E SCORES			1 30	rx)
PLAYED BACK NINE	58	82					**WIN							NOR	E
TOTAL PLAYERS	113	5	RAINOUT or	OPEN D	DATE 2						RE = OLD				
WHITE TEE MEMBERS	42		AVERAG	E QUOT	A 5.4		****			CUMUL	ATIVE SINC		I ST/	ART	
GOLD TEE MEMBERS 133 APS OVERALL 4.6 LAST SEASON'S VALUE UNTIL 4 ROUNDS ARE PLAYED															
DQ = DISQUALIFIED		NEW	ASSIGNED		WINNI	ERS TO	DATE	158		GC	OLF PRIZES	TO DATE		43	3
		QUOTA	FLIGHT												_
TEE CHOSEN	WHITE			MU	JST PLAY	FROM	<u>I WH</u> I	TE TE	ES	YOU	MUST PLAY	YOUR TEE	EVEN	N IF	
FOR SEASON	FOR SEASON GOLD MUST PLAY FROM GOLD TEES OTHERS IN GROUP PLAY OTHER TEE														
Q1 Wrong Nine    DQ1	2 Wrong T	ee    DQ	3 Wrong So	corecar	d Side    DC	24 No	Full La	st Nar	nes    D	Q5 No	Date or Sig	jnature    I	DQ6	Oth	iei

* * * * * *	YOU MUST HOLE	OUT
	TO WIN A POIN	
	NO GIMMIES!!	!
$\star\star\star\star\star\star$	ROUND 20	WINNERS
	FRONT NINE	BACK NINE
$\star\star\star\star\star\star$	12 MEMBERS PLAYED +3 WON \$20	17 MEMBERS PLAYED +1 WON \$40 EVEN WON \$10
FLIGHT A 44 MEMBERS	ROC O'CONNELL \$20 STEVE SANCHEZ \$20	ROBERT BENTLEY \$10 JON CRANNEL \$10 LOU GILARDI \$40
$\star\star\star\star\star$		
$\star\star\star\star\star\star$	18 MEMBERS PLAYED	18 MEMBERS PLAYED
FLIGHT B 43 MEMBERS	+3 WON \$20 HAROLD POPP \$20 CARL TRICCA \$20	+4 WON \$40 +3 WON \$10 DON DEHART \$10 JOSEPH PORTADA \$40
$\star\star\star\star\star$		
$\star\star\star\star\star\star$	13 MEMBERS PLAYED +2 WON \$40 EVEN WON \$10	12 MEMBERS PLAYED +1 WON \$40 EVEN WON \$10
FLIGHT C 43 MEMBERS	ROBERT ANNAIAN \$10 JIM FLYNN \$10 TERRY HAHN \$40	BILL JOSEPHSON \$10 GARY SIMMONS \$40
$\star\star\star\star\star$		
****	12 MEMBERS PLAYED +1 WON \$40 EVEN WON \$10	11 MEMBERS PLAYED EVEN WON \$20
FLIGHT D 45 MEMBERS	DENNIS KLOCKOW \$40 FRANK WITT \$10	JOE BURKE \$20 PAUL DENARO \$20 DAVE MAZUR \$20
$\star\star\star\star\star$		
	<b>SEPTEMBER 27, 2023</b>	37th SEASON
$\star\star\star\star\star\star$		PLAYED >=50% OF ROUNDS
	90% (158) OF MEMBERS	WON 438 GOLF PRIZES



## YOU MUST HOLE OUT

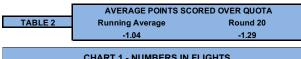
## **TO WIN A POINT**

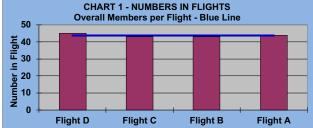


## NO GIMMIES!!!

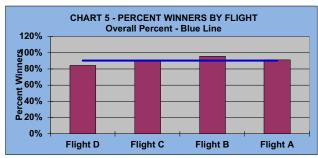
## LEAGUE STATISTICS AFTER 20 ROUNDS OF PLAY

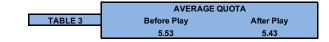
					TABL						
				2023 SEAS	ON - RESULTS AF	TER 20 RO	UNDS OF PL	AY			
	Numb	per of Play	ers				\$ Won	\$ Won			
				Percent	\$	\$	per	per	Max	Over	Percent
	Members (New)	Average	Winners	Winners	Allocated	Won	Member	Winner	\$ Won	"Limit"	Attendence
Flight A	44 (5)	34	40	91%	\$2,215	\$2,290	\$52	\$57	\$140	0	78%
Flight B	43 (4)	36	41	95%	\$2,215	\$2,210	\$51	\$54	\$120	0	83%
Flight C	43 (5)	34	39	91%	\$2,215	\$2,250	\$52	\$58	\$140	0	78%
Flight D	45 (6)	29	38	84%	\$2,215	\$2,160	\$48	\$57	\$150	0	65%
Total	175 (20)	132	158	90%	\$8,860	\$8,910	\$51	\$56	\$150	0	76%

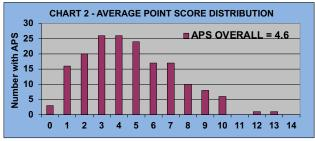


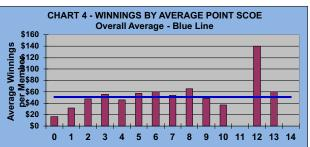


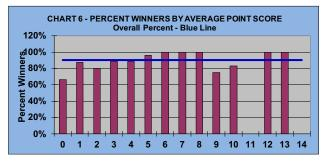














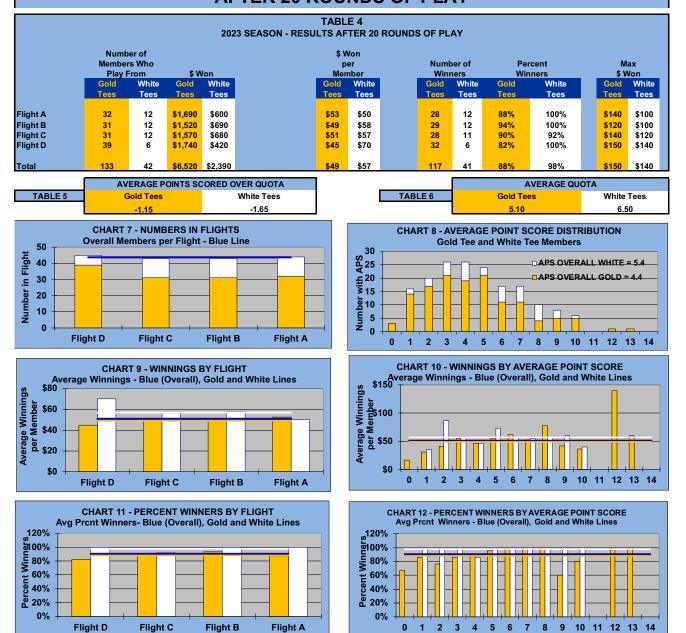
## YOU MUST HOLE OUT

## TO WIN A POINT



## **NO GIMMIES!!!**

#### GOLD AND **TEES COMPARISON** WHITE **AFTER 20 ROUNDS OF PLAY**



Flight D

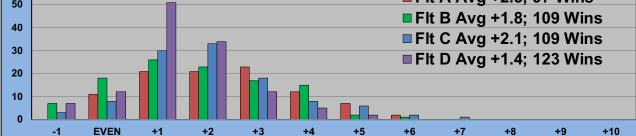
Flight C

Flight B

Flight A

0

#### WINNING POINTS **OVER QUOTA (WPOQ) AFTER 20 ROUNDS OF PLAY CHART 13 - TOTAL WINNING POINTS OVER QUOTA** 140 120 WPOQ Avg +1.9; 438 Wins 100 80 60 40 20 0 EVEN +2 +4 +7 +8 +10 -1 +1 +3 +5 +6 +9 CHART 14 - 1st & 2nd PLACE WPOQ 90 80 1st Pl Avg +2.4; 235 Wins 70 60 2nd Pl Avg +1.2; 203 Wins 50 40 30 20 10 0 -1 EVEN +1 +2 +3 +4 +5 +6 +7 +8 +9 +10 **CHART 15 - WPOQ BY FLIGHT** 60 Flt A Avg +2.3; 97 Wins 50



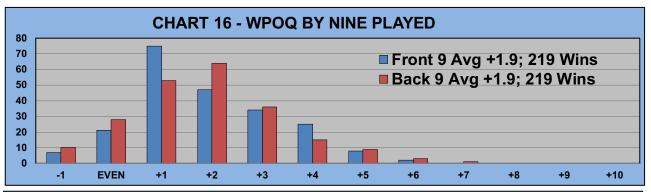
# WINNING POINTS

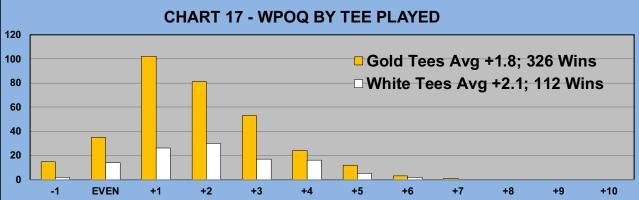


## **OVER QUOTA (WPOQ)**



#### **AFTER 20 ROUNDS OF PLAY**





8				СН/	ART	18 -	QU	ΟΤΑ	<b> AF</b>	PS A	ND	WPC	DQ A	VE	RAG	ES				
7																				
6																				
5				_		Avg (	Q Wh	ite Te	ees			-AP	S Ov	erall						
4							Q Ov													
3		$\sim$				Avg (	Q Go	ld Te	es							Tees				
2															)vera					
1				_								-Av	g WP	OQ (	Gold 1	lees				
0									I	ROUN	D									
0	1	2	3	4	5	6	7	8	9	10	11	12	13	14	15	16	17	18	19	20